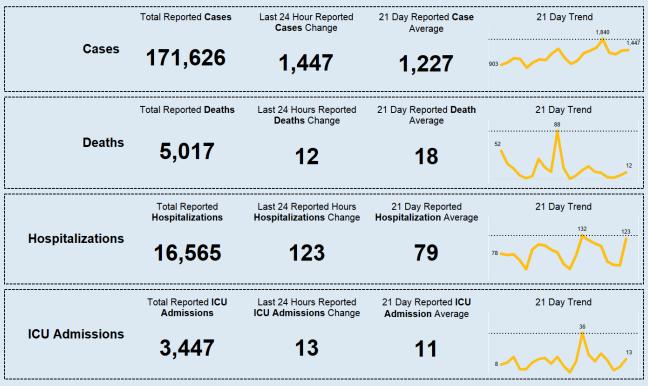
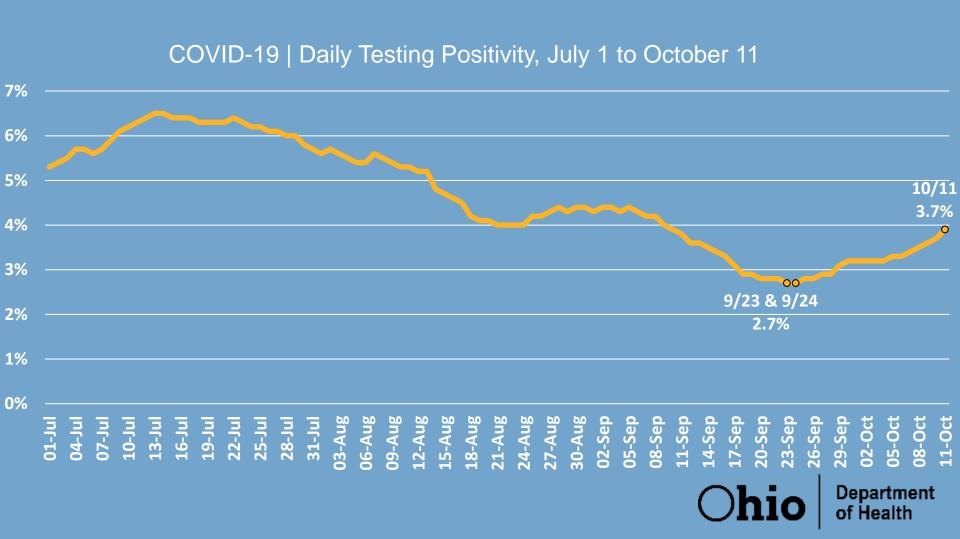


Last Updated: 10-13-20



All dates are based when an indicator is reported and will not match data in other COVID-19 dashboards provided by the Ohio Department of Health. All other dashboards are based on onset date, date of hospitalization, or date of death.





All 88 Ohio Counties Ranked by Highest Occurrence COVID-19 Cases

The 14-day period used for this table covers data from Sept. 28 to Oct. 11. The data were pulled on Oct. 12 and exclude incarcerated individuals.

COUNTY	Cases Per 100K (9/28 to 10/11)	Case Count (9/28 to 10/11)	POPULATION	COUNTY	Cases Per 100K (9/28 to 10/11)	Case Count (9/28 to 10/11)	POPULATION	COUNTY	Cases Per 100K (9/28 to 10/11)	Case Count (9/28 to 10/11)	POPULATION	COUNTY	Cases Per 100K (9/28 to 10/11)	Case Count (9/28 to 10/11)	POPULATION
Athens	364.3	238	65,327	Defiance	168.0	64	38,087	Union	111.9	66	58,988	Champaign	72.0	28	38,885
Fayette	347.1	99	28,525	Madison	165.4	74	44,731	Williams	111.7	41	36,692	Perry	66.4	24	36,134
Putnam	298.3	101	33,861	Hancock	161.0	122	75,783	Gallia	110.4	33	29,898	Cuyahoga	65.8	813	1,235,072
Mercer	296.3	122	41,172	Crawford	156.6	65	41,494	Huron	109.8	64	58,266	Meigs	65.5	15	22,907
Darke	289.6	148	51,113	Pike	154.8	43	27,772	Pickaway	106.1	62	58,457	Trumbull	60.1	119	197,974
Auglaize	276.0	126	45,656	Vinton	152.8	20	13,085	Tuscarawas	104.4	96	91,987	Carroll	59.4	16	26,914
Jackson	249.9	81	32,413	Hamilton	151.7	1,240	817,473	Clinton	102.5	43	41,968	Seneca	58.0	32	55,178
Butler	245.6	941	383,134	Wyandot	151.6	33	21,772	Ottawa	96.2	39	40,525	Medina	57.9	104	179,746
Henry	233.3	63	27,006	Warren	147.9	347	234,602	Mahoning	96.2	220	228,683	Monroe	51.3	7	13,654
Miami	227.1	243	106,987	Van Wert	145.0	41	28,275	Hardin	95.6	30	31,365	Columbiana	51.0	52	101,883
Fulton	223.1	94	42,126	Holmes	141.0	62	43,960	Sandusky	94.0	55	58,518	Brown	50.7	22	43,432
Allen	214.0	219	102,351	Wood	136.1	178	130,817	Stark	93.6	347	370,606	Logan	50.4	23	45,672
Ross	200.9	154	76,666	Fairfield	128.8	203	157,574	Erie	92.9	69	74,266	Washington	50.1	30	59,911
Shelby	191.4	93	48,590	Franklin	122.7	1,616	1,316,756	Jefferson	91.8	60	65,325	Morgan	48.2	7	14,508
Greene	187.1	316	168,937	Preble	122.3	50	40,882	Richland	90.0	109	121,154	Lorain	48.1	149	309,833
Clark	183.5	246	134,083	Ashland	121.5	65	53,484	Wayne	89.0	103	115,710	Knox	43.3	27	62,322
Montgomery	180.0	957	531,687	Paulding	117.8	22	18,672	Morrow	87.7	31	35,328	Harrison	39.9	6	150,40
Scioto	175.3	132	75,314	Portage	117.6	191	162,466	Guernsey	82.3	32	38,875	Hocking	38.9	11	28,264
Lawrence	173.2	103	59,463	Adams	115.5	32	27,698	Coshocton	79.2	29	36,600	Geauga	38.4	36	93,649
Muskingum	172.8	149	86,215	Delaware	114.3	239	209,177	Summit	78.7	426	541,013	Lake	37.4	86	230,149
Highland	171.5	74	43,161	Licking	114.2	202	176,862	Noble	76.3	11	14,424	Belmont	31.3	21	67,006
Marion	170.5	111	65,093	Clermont	113.4	234	206,428	Lucas	75.4	323	428,348	Ashtabula	28.8	28	97,241





coronavirus.ohio.gov

Top 20 Ohio Counties Ranked by Highest Occurrence

COVID-19 Cases

The 14-day period used for this table covers data from Sept. 28 to Oct. 11. The data were pulled on Oct. 12 and exclude incarcerated individuals.

COUNTY	Cases Per 100K (9/28 to 10/11)	Case Count (9/28 to 10/11)	POPULATION			
A 41			05 007			
Athens	364.3	238	65,327			
Fayette	347.1	99	28,525			
Putnam	298.3	101	33,861			
Mercer	296.3	122	41,172			
Darke	289.6	148	51,113			
Auglaize	276.0	126	45,656			
Jackson	249.9	81	32,413			
Butler	245.6	941	383,134			
Henry	233.3	63	27,006			
Miami	227.1	243	106,987			
Fulton	223.1	94	42,126			
Allen	214.0	219	102,351			
Ross	200.9	154	76,666			
Shelby	191.4	93	48,590			
Greene	187.1	316	168,937			
Clark	183.5	246	134,083			
Montgomery	180.0	957	531,687			
Scioto	175.3	132	75,314			
Lawrence	173.2	103	59,463			
Muskingum	172.8	149	86,215			





Level 3 and High Incidence Counties

LEVEL 1

Public Emergency

Active exposure and spread.

LEVEL 2

Public Emergency

Increased exposure and spread.

LEVEL 3

Public Emergency

Very high exposure and spread.

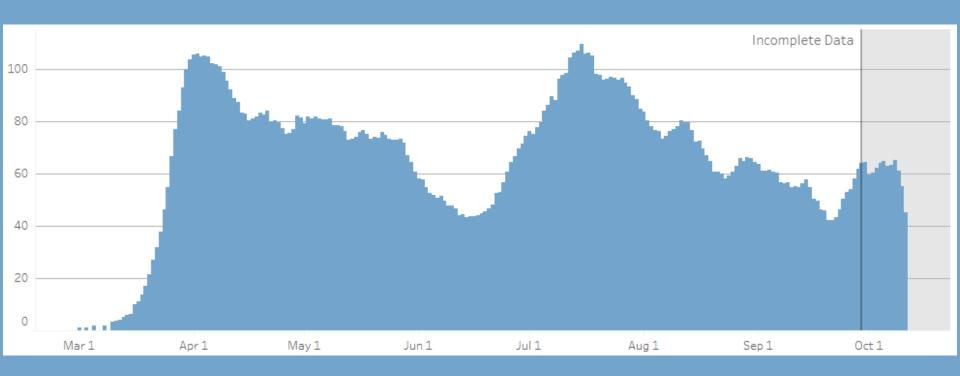
LEVEL 4

Public Emergency

Severe exposure and spread.

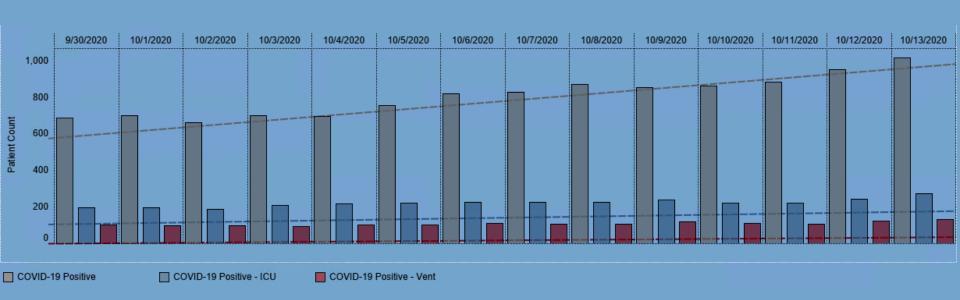


COVID-19 | Daily New Hospitalizations by Admission Date, 7 Day Average





Current Confirmed COVID - 19 Patient Count in Ohio Hospitals by Day







5-month-old infant, 18-year-old hospitalized after being shot on Cleveland's eastside



Cleveland Police are investigating the shooting of a 5-month-old male infant and an 18-year-old man that occurred in Cleveland Friday night.

Trumbull County Sheriff: Dispute over money led to shooting in Fowler

William Gambino, Jr. is facing several charges including felonious assault, aggravated robbery and having weapons under disability

















LOCAL NEWS

Friends mourn loss of 23-year-old Ohio State student killed in shooting

Friends and those who knew Chase Meola are heartbroken.

